## Crosby® Subsea Shackles



G-209RP SUBSEA

"D" OR "F"

STYLE HANDLE







## APPLICATION INSTRUCTIONS SEE PAGE 89 OF THE GENERAL CATALOG

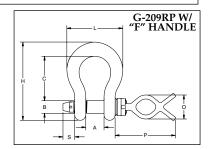
Capacities from 8-1/2t through 55t.

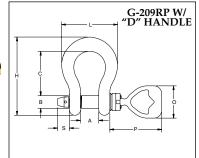
- Forged Steel, Quenched & Tempered, with alloy pins.
- SHACKLES WITH Two styles of interchangeable handles, "D" and "F" that are stainless steel.
  - Working Load Limit permanently shown on every shackle.
  - QUIC-CHECK® deformation and angle indicators forged on the bow.
  - All ROV shackle bows are galvanized, then painted fluorescent yellow.
  - Handles are painted fluorescent orange.
  - Pins are galvanized then painted red.
  - Interchangeable handles on ROV shackle pins available as assembly kits.
  - "D" and "F" handle kits available containing handle, retaining bolts and thread locking compound for easy installation.



Look for the Red Pin® . . . the mark of genuine Crosby quality.

NOTE: ROV Hooks available on page 128 and 129.





G-4209RFB

"F" Pin Assembly

Weight

(lbs.)

4.0

4.5

5.0

5.7

7.9

10.8

14.0

24.0

G-4209RDR

"D" Pin Assembly

Stock No.

1020816

1020825

1020834

1020843

1020852

1020861

1020870

1020889

Weight

(lbs.)

4.7

5.2

5.7

6.4

8.6

11.4

14.6

24.6



G-209RP with "D" Style

Handle Shown

Scan our QR Code with your smart device to visit the online flyer.

## G209RP Subsea Shackles

Working	G-209R with "F" Style Handle Dimensions (in.)										G-209R with "D" Style Handle Dimensions (in.)									
Load Limit (t)*	Weight Each (lbs.)	A +/-	В	C +/-	н	L	0	Р	s	т	Weight Each (lbs.)	A +/-	В	C +/-	н	., L	0	Р	s	Т
8-1/2	7.7	.06	1.13	.25	6.56	4.69	3.79	8.66	1.23	0.63	8.3	.06	1.13	.25	6.56	4.69	5.09	7.25	1.23	0.63
9-1/2	9.8	.06	1.25	.25	7.47	5.16	3.79	8.66	1.23	0.63	10.4	.06	1.25	.25	7.47	5.16	5.09	7.25	1.23	0.63
12	12.4	.06	1.38	.25	8.25	5.75	3.79	8.66	1.30	0.63	12.9	.06	1.38	.25	8.25	5.75	5.09	7.25	1.30	0.63
13-1/2	15.6	.13	1.50	.25	9.16	6.38	3.79	8.66	1.40	0.63	16.2	.13	1.50	.25	9.16	6.38	5.09	7.25	1.40	0.63
17	18.5	.13	1.63	.25	10.00	6.88	3.79	9.60	1.79	0.63	19.1	.13	1.63	.25	10.00	6.88	5.09	8.19	1.79	0.63
25	34.1	.13	2.00	.25	12.34	8.80	3.79	9.60	1.85	0.63	34.7	.13	2.00	.25	12.34	8.80	5.09	8.19	1.85	0.63
35	48.5	.13	2.25	.25	13.68	10.15	3.79	9.78	1.94	0.63	49.1	.13	2.25	.25	13.68	10.15	5.09	8.37	1.94	0.63
55	95.2	.25	2.75	.25	17.90	12.74	3.79	10.16	2.06	0.63	95.8	.25	2.75	.25	17.90	12.74	5.09	8.75	2.06	0.63

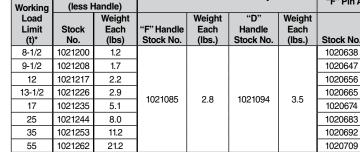
<sup>\*</sup> Minimum Ultimate Load is 5 times the Working Load Limit. \* NOTE: Maximum Proof Load is 2.0 times the Working Load Limit.

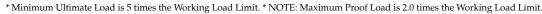
G-209RP

Bow with Pin



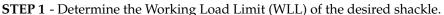
WLL: 17-55t





G-4209R Handle Only

The new Crosby SubSea shackles are designed in a way to allow multiple handle styles to be used with each size of shackles bow. To ensure the proper componenets are selected, please use the following steps.



STEP 2 - Select the G-209RP bow with pin (less handle) that corresponds to the desired WLL.

STEP 3 - Select the G-4209R handle that best meets your requirements.

STEP 4 - When placing the order through your local authorized Crosby dealer, reference the corresponding stock numbers associated with the items selected in Steps 2 and 3 above.

